


Page Ladder


Create a page ladder. This will help you determine the number of pages that will be needed in your finished yearbook. Record the number of students in each class. This will help you decide on a layout for your class pages. The pages across from each other (2-3, 4-5) will be facing pages in your yearbook.




Face above the control of the contro

The number of students will vary with each class page. Be sure to include photos or art to fill the space on small classes.







Spread large classes across two pages to keep the count of students as close as possible on all class pages.



TOTAL NUMBER
OF PAGES MUST BE
DIVISIBLE BY 4